



**April 2024** 

# News letter

#Tenders: 125.43 Lakhs

#Value: ₹ 185.40 Lakh Cr. -

— (Since Inception....2007)

About

**Central Public Procurement Portal** (CPPP)



National InformaticsCentre. A-Block, CGO Complex, Lodhi Road, Delhi - 110 003 cppp-nic@nic.in

Procurement Policy Division, Department of Expenditure, Ministry of Finance, North Block, New Delhi | cppp-doe@nic.in

Centralized 24 X 7 Telephonic Help Desk & Email Support 0120-4001002 | 0120-4001005 | 0120-4493395 support-eproc@nic.in

Central Public Procurement Portal is operational since 2012. It hosts the Government eProcurement System (GePNIC®) for electronic procurement developed by National Informatics Centre in close coordination with Department of Expenditure, Ministry of Finance. CPPP provides a single point access to all the tendering information on various procurement made across the country.

# Central Public Procurement Portal Facilitates

**ePublishing**: Publishing of tender enquiries, corrigendum & award of contract details.

eProcurement: Complete gamut of Procurement Goods, Works and Services including Global Tenders, Pre-Post integrations and is implemented in around 750+ Central Government Ministries/Departments and Public Sector Units, it is also used in 31 State Government/Union Territories for online tendering. Many World Bank and ADB tenders are processed using this GePNIC® platform.

**XML**: Facilitates publishing the metadata of tenders published by organisations using varied eProcurement System.

**GeM Bids:** All the bids published on Government eMarket Place is also shown here.


## **Highlight**

Oil and Natural Gas Corporation Limited (ONGC) switched over to CPPP-GePNIC® for e-Procurement activities via etenders.gov.in on 1st April, 2024.

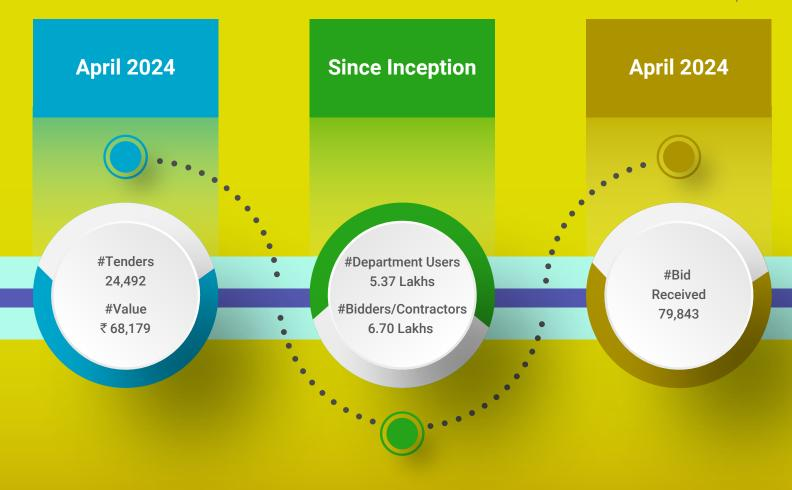
ONGC Chairman, Mr. Arun Kumar Singh published the very first tender at ONGC Lakshmi Nagar Office.

ONGC published tenders worth ₹ 1,506 Cr. in this month itself.

Subsequently two one day training on eProcurement for the officials of Oil & Natural Gas Corporation Ltd was organised. Around 700 officials attended the training online and 30 officials attended the training offline.







### **Glimpses of Few Tenders Awarded this month**

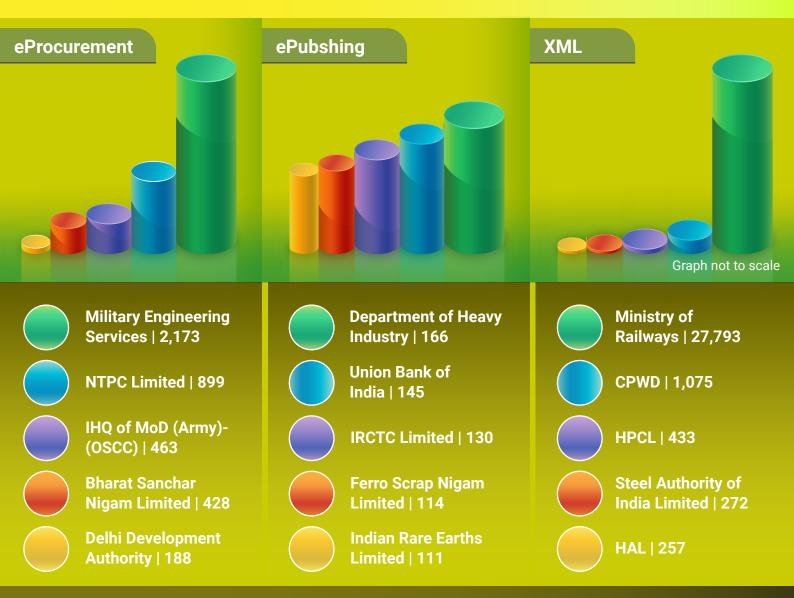
### **Insurance & Investment**

Two Tender for "Insurance
Coverage of MFL Assets" &
"Investment of Funds in State
Development Loans (SDL)"
worth ₹ 11.20 Cr & ₹ 7.90 Cr has
been awarded by Madras
Fertilizers Limited and Food
Corporation of India.

### Global

Two Global Tender for "Supply,
Installation and commissioning of
Stable Isotope Ratio Mass
Spectrometer" and "Procurement of
Spectrofluorometer" worth ₹ 2.50 Cr
& ₹ 0.12 Cr has been awarded by
Indian Institute of Science Education
and Research - Thiruvananthapuram
and Council of Scientific and
Industrial Research.

# Top five Central Government eProcurement/ ePublishing/XML Entities for this Month for CPPP (No. of Tenders)



### **Organisation Onboarded**

- Gati Shakti Vishwavidyalaya Ministry of Education
- · Victoria Memorial Hall, Kolkata Ministry of Culture
- Green Gas Ltd. Ministry of Petroleum & Natural Gas

### Floated First Tender this month

- Oil and Natural Gas Corporation Ltd. Ministry of Petroleum & Natural Gas
- Green Gas Ltd. Ministry of Petroleum and Natural Gas
- · All India Institute of Medical Sciences Bhopal Ministry of Health and Family Welfare
- Borehole Geophysics Research Laboratory Ministry of Earth Sciences

# **Monthly Statistics and Support/Assistance**

(https://eprocure.gov.in)

# SMS Alert	9,98,899				
# Mails Alert	15,10,655				
# Tender	24,492				
Value of Tenders	₹ 68,179 Cr.				
Award of Contract (AoC)	42,873				
# Online Payments	44,776				
Value of Online Payment	₹1,226.70 Cr.				
# Visitors this month	49,774				

Daily Web Learning (eprocure.gov.in)	Mon – Fri (2.30- 4.30 PM)					
Centralized 24 X 7 Telephonic Help Desk & eMail Support	0120-4001002 0120-4001005 0120-6277787 support-eproc@nic.in					
# Calls attended by helpdesk						
# Mails handled by helpdesk	3,529					
# Tender Cum Auction	416					
# Web Learning Participants	69					

NIC eProcurement (GePNIC°) Tender Statistics for the Month of April - 2024												
			Cu	irrent Finai	ncial Year - 2024-	Cumulati	ve Tenders	Bid Awards				
Sl. No.	State/Organization	0	During the Month (April 2024)		Previous Month (Mar 2024)		Up to the month 2024-25		since inception		2024-25 Up to the Month	
۱u.		No.	Value (Rs. in crores)	No.	Value (Rs. in crores)	No.	Value (Rs. in crores)	No.	Value (Rs. in crores)	No.	Contract Value (Rs. in crores)	
A	Central Public Procurement Portal											
1	Defence Establishments	3,134	3,718	4,379	3,060	3,134	3,718	3,20,514	2,21,851	1,096	1,181	
2	Central Govt Organisation	2,813	5,615	4,320	69,305	2,813	5,615	11,33,907	43,57,472	464	52,103	
3	Central CPSEs	1,770	23,670	3,905	39,230	1,770	23,670	1,95,235	25,47,034	944	1,195	
4	Pradhan Mantri Gram Sadak Yojana	656	3,728	843	4,629	656	3,728	2,01,076	5,87,417	73	371	
	SUB TOTAL	8,373	36,730	13,447	1,16,223	8,373	36,730	18,50,732	77,13,775	2,577	54,850	
В	Major Central Pub	olic Sector	Enterprises &	& Defence	PSUs							
1	Coal India Limited	1,202	618	3,064	771	1,202	618	3,24,650	6,13,140	2,735	792	
2	NTPC	965	301	862	265	965	301	86,136	3,22,833	110	226	
	Bharat Heavy Electricals Limited	744	640	1,090	1,611	744	640	35,103	30,465	20	39	
4	Indian Oil Corp Ltd	613	3,018	608	6,046	613	3,018	1,78,438	4,48,030	254	1,063	
5	Defence PSUs #	194	212	233	233	194	212	30,249	27,396	27	Ģ	
6	Chennai Petroleum Corp Ltd	23	0	39	0	23	0	9,542	818	5		
	SUB TOTAL	3,741	4,789	5,896	8,926	3,741	4,789	6,64,118	14,42,682	3,151	2,134	

	NIC eProcurement (GePNIC°) Tender Statistics for the Month of April - 2024										
SI.	State/Organization	Current Financial Year - 2024-25						Cumulative Tenders Bid Awards			
		During the Month (April 2024)			Previous Month (Mar 2024) Up to the m				ception	2024-25 Up to the Month	
No.		No.	Value (Rs. in crores)	No.	Value (Rs. in crores)	No.	Value (Rs. in crores)	No.	Value (Rs. in crores)	No.	Contract Value (Rs. in crores)
C) States & Union Territories											
1	Uttar Pradesh	4,714	3,730	23,603	22,073	4,714	3,730	15,33,900	16,75,345	2,009	992
2	West Bengal	1,568	121	26,100	13,047	1,568	121	14,25,335	6,32,080	5,876	1,264
3	Jammu & Kashmir	1,095	504	3,212	1,093	1,095	504	6,99,486	2,32,471	12	2
	Kerala	924	534	10,594	4,433	924	534	9,86,409	4,17,285	8,228	1,343
5	Punjab	602	5,723	3,756	5,880	602	5,723	2,39,345	1,92,266	950	1,484
6	Maharashtra	597	6,572	27,506	1,09,605	597	6,572	17,28,169	14,56,617	8,564	12,483
7	Tamil Nadu	585	1,286	22,209	13,576	585	1,286	5,10,292	5,00,561	2,004	2,956
8	Haryana	406	156	9,720	13,952	406	156	4,34,564	3,26,171	1,566	1,124
9	Rajasthan	388	466	8,818	19,280	388	466	6,70,229	12,20,828	49	94
10	Madhya Pradesh	323	5,076	9,501	35,243	323	5,076	3,86,449	8,30,263	1,742	9,210
11	NCT of Delhi	297	31	2,300	1,488	297	31	3,26,527	1,76,349	28	26
12	Odisha	222	684	3,523	9,894	222	684	4,77,286	5,19,412	3,555	3,228
13	Jharkhand	142	422	1,992	7,250	142	422	1,09,549	4,40,366	677	846
14	Uttarakhand	137	284	1,061	3,872	137	284	81,085	1,58,972	111	67
15	Goa	106	20	760	1,371	106	20	15,211	21,027	249	125
16	Chandigarh UT	92	442	524	515	92	442	95,869	33,900	107	396
17	Andaman	48	9	375	75	48	9	14,182	10,368	6	3
18	Ladakh	45	29	459	435	45	29	30,015	19,156	0	0
19	Himachal Pradesh	33	104	1,592	2,800	33	104	1,24,008	1,07,493	370	497
20	Assam	31	446	855	5,431	31	446	57,661	2,50,176	618	3,777
21	Arunachal Pradesh	14	18	103	721	14	18	1,672	18,858	0	0
22	Lakshadweep	6	2	42	652		2	2,721	6,298	0	0
23	Puducherry	1	0	103	113	1	0	15,101	7,494	65	9
24	Meghalaya	1	2	24	812	1	2	1,501	12,199	0	0
25	Sikkim	1	0	8	30	1	0	682	8,341	0	0
26	Tripura	0	0	986	1,577	0	0	47,579	38,829	354	179
	Daman and Diu	0	0	65	393	0	0	3,365	11,002	0	0
28	Dadra and Nagar Haveli	0	0	65	311	0	0	6,789	16,200	1	1
	Manipur	0	0	36	331	0	0	2,493	34,836	0	0
30	Nagaland	0	0	6	0	0	0	575	3,587	4	1
31	Mizoram	0	0	6	500	0		380	4,573	0	0
	Sub Total	12,378	26,660	1,59,904	2,76,751	12,378		1,00,28,429		37,145	40,106
G	RAND TOTAL	24,492	68,179	1,79,247	4,01,900	24,492	68,179	1,25,43,279	1,85,39,781	42,873	97,090